AT SERIES

AC Current Transducers

AT Series AC Current Transducers combine a current transformer and signal conditioner into a single package. These current transducers have jumper-selectable current input ranges and industry standard 4-20 mA, 0-5 VDC or 0-10 VDC outputs. The AT Series AC Current Transducers are designed for application on 'linear' or sinusoidal AC loads and are available in a split-core case or two types of solid-core cases.



AC Current Transducer Applications

Automation Systems

· Analog current reading for remote monitoring and software alarms.

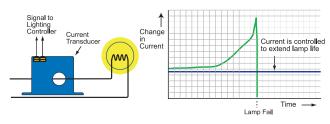
Data Loggers

• Self-powered transducer helps conserve data logger batteries.

Panel Meters

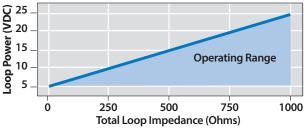
• Simple connection displays power consumption.

Preventative Maintenance of a Critical Lighting System



 For additional Application Examples, go to www.nktechnologies.com/applications

AT Series Power Supply



Test & Evaluation Units for OEMs

Free program expedites evaluation process. See page 3 for details.

AC Current Transducer Features

Accurate

· Factory matched and calibrated single piece transducer is more accurate than traditional two-piece field installed solutions.

Average Responding

• "Average Responding" algorithm gives an RMS output on pure sine waves. Perfect for constant speed (linear) loads.

Jumper-selectable Ranges

- · Reduces inventory.
- Eliminates zero and span pots.

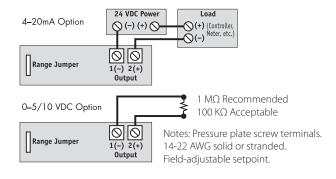
Isolation

- Output is magnetically isolated from the input for safety.
- Eliminates insertion loss (voltage drop).

UL/cUL and CE Approved

· Accepted worldwide.

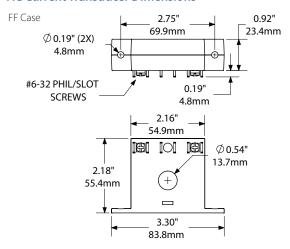
AC Current Transducer Connections

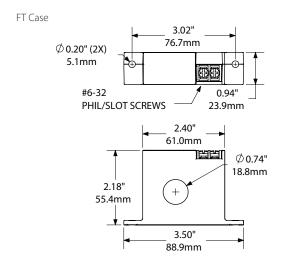


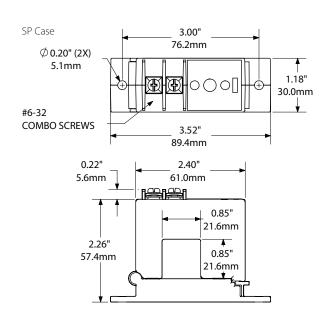




AC Current Transducer Dimensions







AC Current Transducer Specifications



	-005 MODEL	-010 MODEL	-420 MODEL
Power Supply	None, self-powered		5–40 VDC, loop-powered
Output Signal	0-5 VDC	0-10 VDC	4–20 mA
Output Limit	8.2 VDC	15 VDC	32 mA
Output Loading	1 MΩ min., 100 KΩ add 1.3% error		
Accuracy	1.0% FS		
Response Time (90% step change)	100 ms		300 ms
Frequency Range	50-60 Hz		20-100 Hz*
Isolation Voltage	Tested to 1.5 H	< V	
Input Range	0–200 A field-selectable		
Case	UL94 V-0 Flammability rated		
Environmental	-4 to 122°F (-20 to 50°C) 0–95% RH, non-condensing		
Listings	UL/cUL, CE		

^{*}For sinusoidal waveforms only. Select ATR Transducers for distorted waveforms.

AC Current Transducer Ordering Information

Sample Model Number: AT1-005-000-SP AC current transducer, 10/20/50 A range, self-powered with a 0–5 VDC output in a split-core case. (DIN rail adapters are included)



(1) Full Scale Range

0	2 & 5 A (4–20 mA only)
1	10, 20, 50 A
2	100, 150, 200 A

(2) Output Signal

(2) Output signal		
420	4–20 mA	
005	0-5 VDC	
010	0-10 VDC	
	420 005	

(3) Power Supply

24L	24 VDC loop-powered (4–20 mA output only)
000	Self-powered (0–5/0– 10 VDC output only)

(4) Case Style

	,	
FF	Solid-core, front	
	terminal	
FT	Solid-core, top	
	terminal	
SP	Split-core	



